The Chicago School of Professional Psychology Employment Outcomes

Data 2021

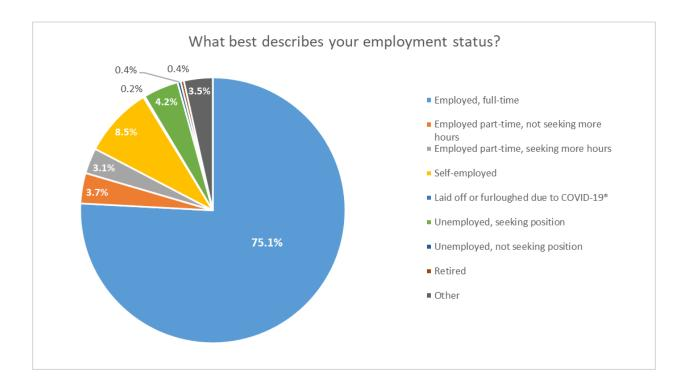


TCSPP Employment Outcomes Data 2021

Contents

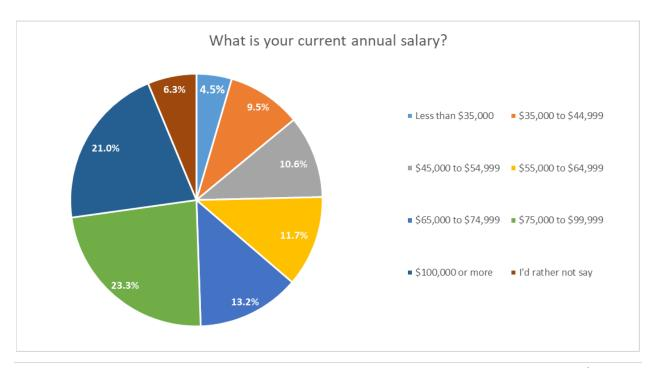
Γ	he Chicago School of Professional Psychology Employment Outcomes Data 2021	1
Γ	CSPP Employment Outcomes Data 2021	2
	Overall TCSPP Respondents	3
	TCSPP Overall Respondents, 1 Year Post-Graduation (AY 2019-2020)	7
	TCSPP Overall Respondents, 3 Year Post-Graduation (AY 2017-2018)	11
	TCSPP Overall Respondents, 5 Year Post-Graduation (AY 2015-2016)	15
	Overall TCSPP-Anaheim Respondents	18
	Overall TCSPP-Chicago Respondents	22
	Overall TCSPP-CONAHP Respondents	26
	Overall TCSPP-DNI Respondents	30
	Overall TCSPP-Los Angeles Respondents	34
	Overall TCSPP-Online Respondents	38
	Overall TCPP-San Diego Respondents	42
	Overall TCSPP-Washington, DC Respondents	46

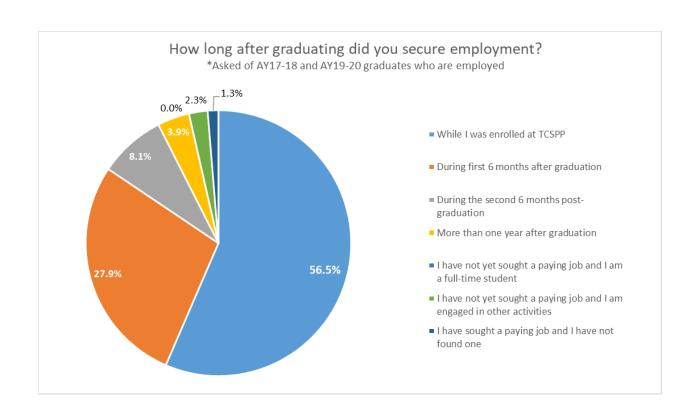
Overall TCSPP Respondents

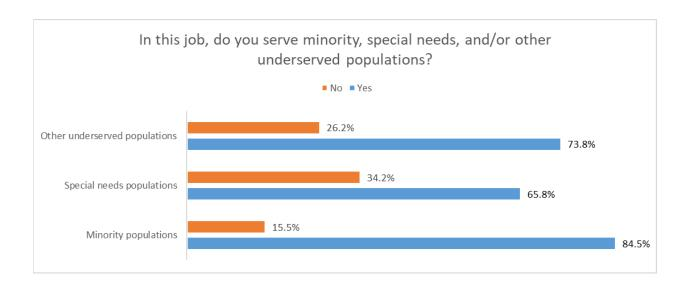


10.6% of respondents are continuing students, and 5.0% are currently enrolled at TCSPP.

Of the respondents who are currently employed, 87.7% are employed in their field of study.





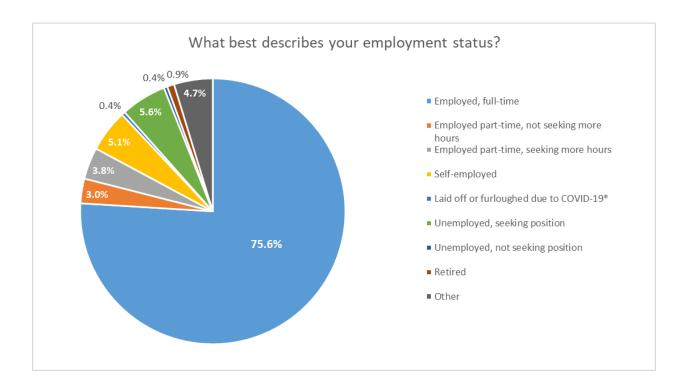


	(n = 465)
Yes.	50.5%
No, but I plan to become licensed.	22.6%
No, and I do NOT plan to become licensed.	4.7%
There is no licensure option in my field.	22.2%

License Type	(n = 248)
Licensed Clinical Psychologist/ Licensed Psychologist (LCP/ LP)	36.7%
Other (please specify)	19.0%
Licensed Professional Counselor (LPC)	15.7%
Licensed Clinical Professional Counselor (LCPC)	8.5%
Nationally Certified School Psychologist	7.7%
Licensed Behavior Analyst (LBA)	5.2%
Licensed Marriage and Family Therapist (LMFT)	5.2%
Licensed Professional Counselor of Mental Health (LPCMH)	1.2%

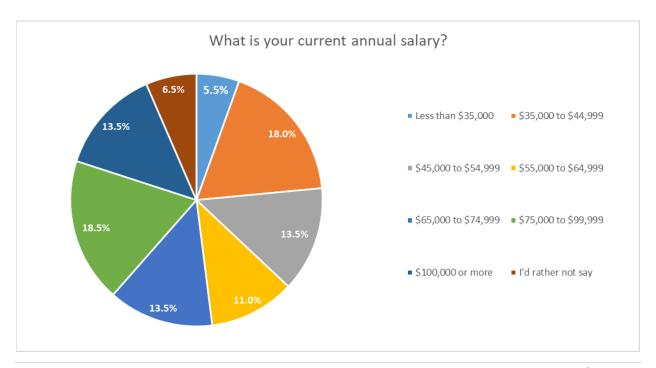
	(n = 447)
Yes.	32.2%
No, but I plan to become certified.	20.1%
No, and I do NOT plan to become certified.	9.8%
There is no certification option in my field.	37.8%
The second of th	
Certification Type	(n = 98)
Board Certified Behavioral Analyst (BCBA)	18.7%
Board Certified Behavioral Analyst (BCBA-D)	4.1%
School Psychology Certificate	14.6%
Nationally Certified Counselor (NCC)	17.9%
Professional in Human Resources (PHR)	0.8%
Project Management Professional (PMP)	0.8%
Society for Human Resource Management (SHRM - any certification)	4.9%
Six Sigma any belt	1.6%

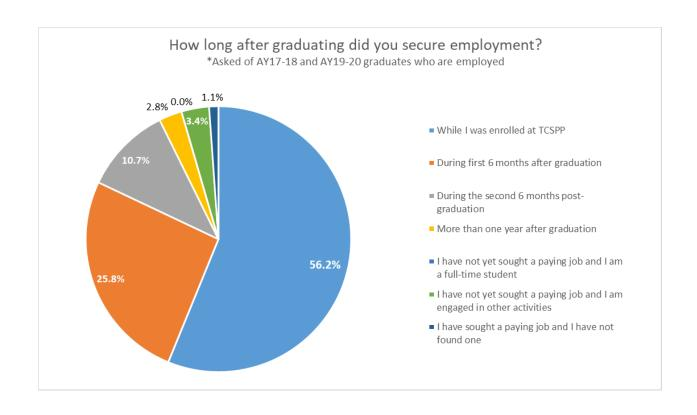
TCSPP Overall Respondents, 1 Year Post-Graduation (AY 2019-2020)

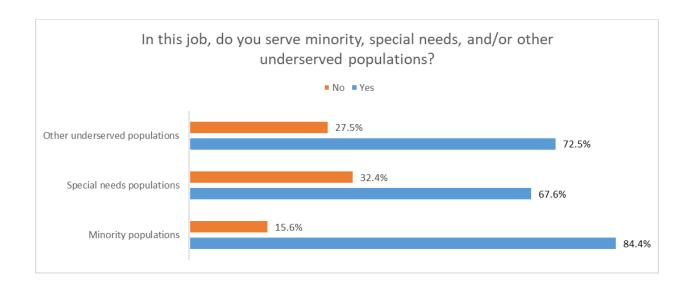


12.4% of respondents are continuing students, and 7.7% are currently enrolled at TCSPP.

Of the respondents who are currently employed, 83.3% are employed in their field of study.







	(n = 209)
Yes.	34.4%
No, but I plan to become licensed.	37.8%
No, and I do NOT plan to become licensed.	4.8%
There is no licensure option in my field.	23.0%

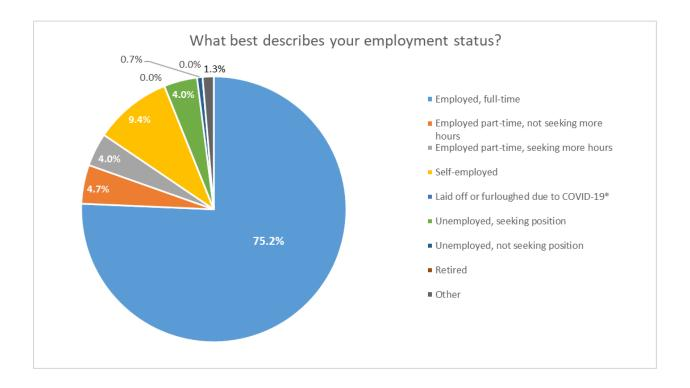
License Type	(n = 77)
Licensed Clinical Psychologist/ Licensed Psychologist (LCP/ LP)	27.3%
Other (please specify)	27.3%
Licensed Professional Counselor (LPC)	11.7%
Licensed Clinical Professional Counselor (LCPC)	5.2%
Nationally Certified School Psychologist	9.1%
Licensed Behavior Analyst (LBA)	11.7%
Licensed Marriage and Family Therapist (LMFT)	2.6%
Licensed Professional Counselor of Mental Health (LPCMH)	3.9%

Are you certified in your field.	(n = 203)
Yes.	28.6%
No, but I plan to become certified.	27.6%
No, and I do NOT plan to become certified.	6.4%
There is no certification option in my field.	37.4%
Certification Type	(n = 49)
Board Certified Behavioral Analyst (BCBA)	18.4%
Board Certified Behavioral Analyst (BCBA-D)	10.2%
School Psychology Certificate	10.2%
Nationally Certified Counselor (NCC)	20.4%
Professional in Human Resources (PHR)	0.0%
Project Management Professional (PMP)	2.0%
Society for Human Resource Management (SHRM - any certification)	2.0%

Six Sigma any belt

2.0%

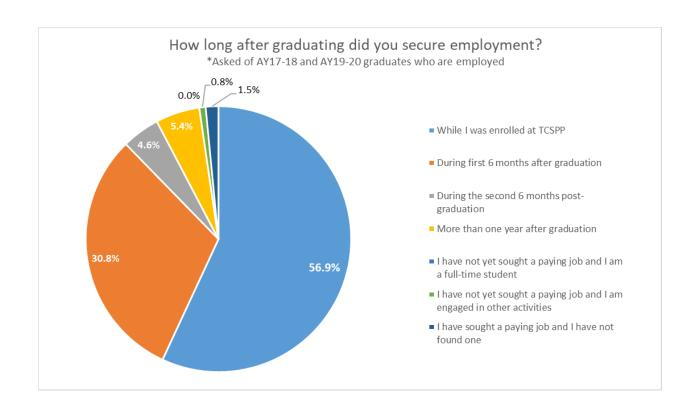
TCSPP Overall Respondents, 3 Year Post-Graduation (AY 2017-2018)

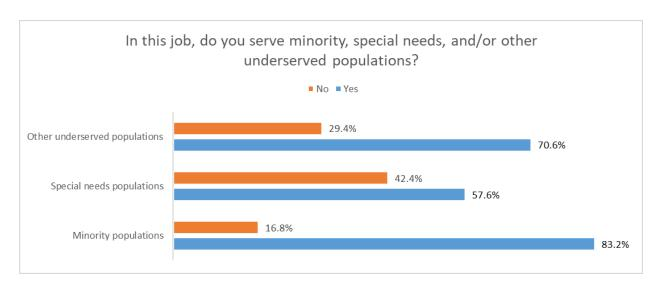


6.7% of respondents are continuing students, and 1.3% are currently enrolled at TCSPP.

Of the respondents who are currently employed, 89.2% are employed in their field of study.





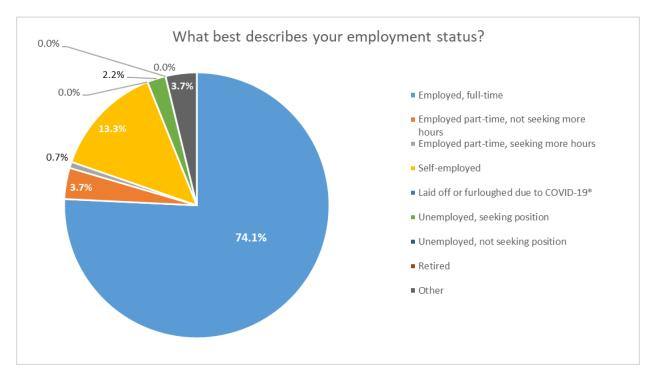


	(n = 136)
Yes.	57.4%
No, but I plan to become licensed.	12.5%
No, and I do NOT plan to become licensed.	6.6%
There is no licensure option in my field.	23.5%

License Type	(n = 84)
Licensed Clinical Psychologist/ Licensed Psychologist (LCP/LP)	40.5%
Other (please specify)	19.0%
Licensed Professional Counselor (LPC)	19.0%
Licensed Clinical Professional Counselor (LCPC)	7.1%
Nationally Certified School Psychologist	8.3%
Licensed Behavior Analyst (LBA)	1.2%
Licensed Marriage and Family Therapist (LMFT)	4.8%
Licensed Professional Counselor of Mental Health (LPCMH)	0.0%

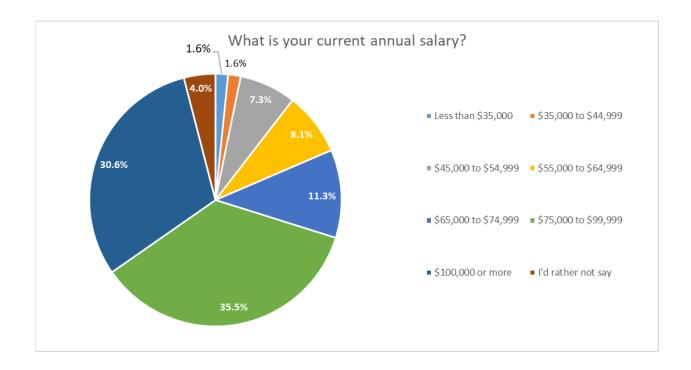
	(n = 129)
Yes.	34.9%
No, but I plan to become certified.	14.7%
No, and I do NOT plan to become certified.	12.4%
There is no certification option in my field.	38.0%
Certification Type	(n = 36)
Board Certified Behavioral Analyst (BCBA)	16.7%
Board Certified Behavioral Analyst (BCBA-D)	0.0%
School Psychology Certificate	19.4%
Nationally Certified Counselor (NCC)	25.0%
Professional in Human Resources (PHR)	0.0%
Project Management Professional (PMP)	0.0%
Society for Human Resource Management (SHRM - any certification)	5.6%
Six Sigma any belt	0.0%

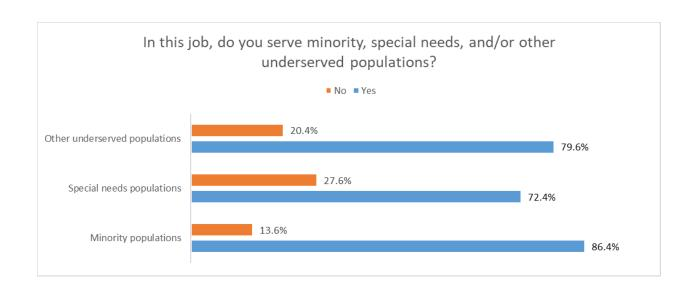
TCSPP Overall Respondents, 5 Year Post-Graduation (AY 2015-2016)



11.8% of respondents are continuing students, and 4.4% are currently enrolled at TCSPP.

Of the respondents who are currently employed, 92.9% are employed in their field of study.



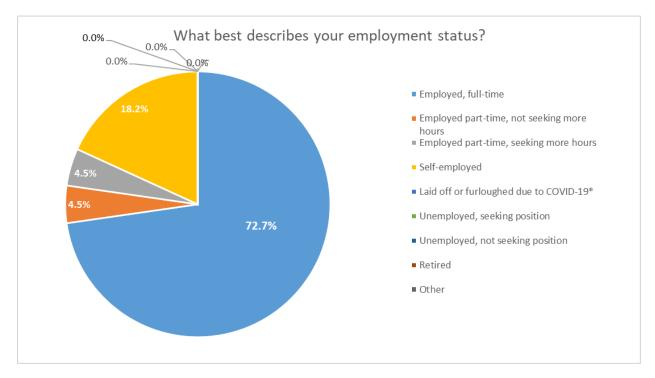


	(n = 120)
Yes.	70.8%
No, but I plan to become licensed.	7.5%
No, and I do NOT plan to become licensed.	2.5%
There is no licensure option in my field.	19.2%
License Type	(n = 87)
Licensed Clinical Psychologist/ Licensed Psychologist (LCP/ LP)	41.4%

License Type	(n = 87)
Licensed Clinical Psychologist/ Licensed Psychologist (LCP/ LP)	41.4%
Other (please specify)	11.5%
Licensed Professional Counselor (LPC)	16.1%
Licensed Clinical Professional Counselor (LCPC)	12.6%
Nationally Certified School Psychologist	5.7%
Licensed Behavior Analyst (LBA)	3.4%
Licensed Marriage and Family Therapist (LMFT)	8.0%
Licensed Professional Counselor of Mental Health (LPCMH)	0.0%

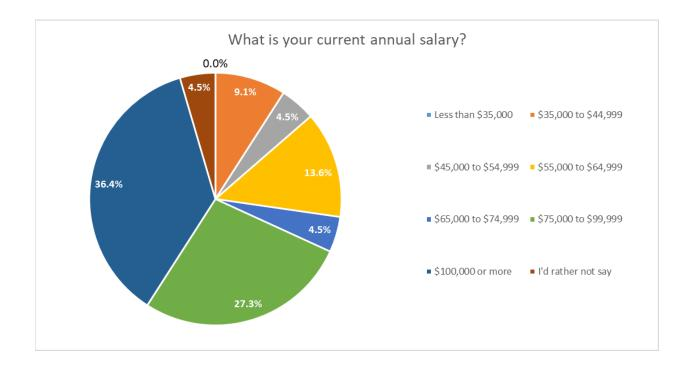
Are you certified in your field.	(n = 115)
Yes.	35.7%
No, but I plan to become certified.	13.0%
No, and I do NOT plan to become certified.	13.0%
There is no certification option in my field.	38.3%
Certification Type	(n = 38)
Board Certified Behavioral Analyst (BCBA)	21.1%
Board Certified Behavioral Analyst (BCBA-D)	0.0%
School Psychology Certificate	15.8%
Nationally Certified Counselor (NCC)	7.9%
Professional in Human Resources (PHR)	2.6%
Project Management Professional (PMP)	0.0%
Society for Human Resource Management (SHRM - any certification)	7.9%
Six Sigma any belt	2.6%

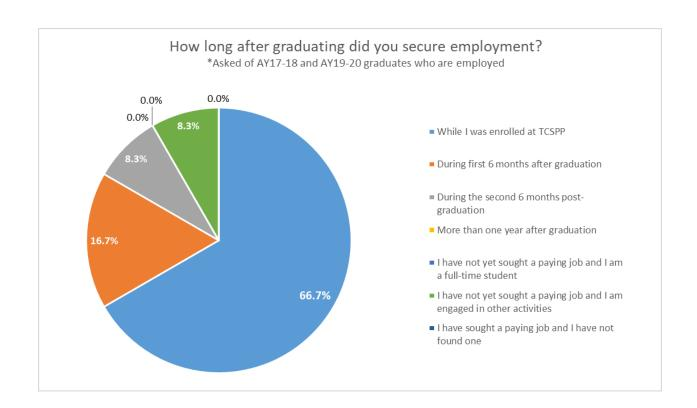
Overall TCSPP-Anaheim Respondents

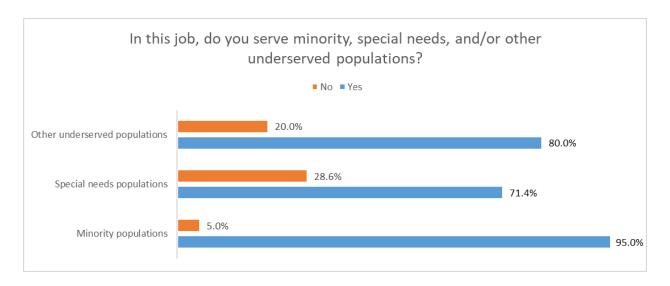


13.6% of respondents are continuing students, and 9.1% are currently enrolled at TCSPP.

Of the respondents who are currently employed, 95% are employed in their field of study.







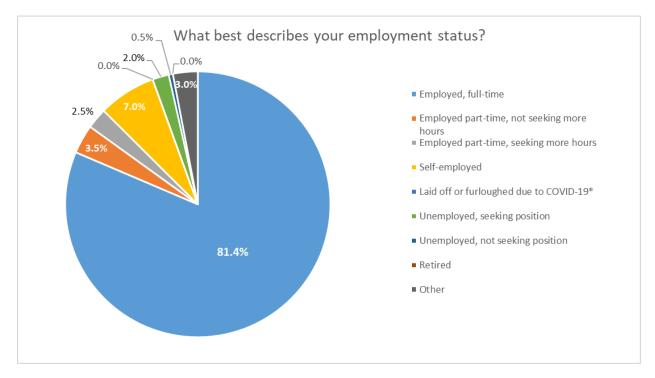
	(n = 21)
Yes.	61.9%
No, but I plan to become licensed.	23.8%
No, and I do NOT plan to become licensed.	0.0%
There is no licensure option in my field.	14.3%

License Type	(n = 12)
Licensed Clinical Psychologist/ Licensed Psychologist (LCP/ LP)	58.3%
Other (please specify)	0.0%
Licensed Professional Counselor (LPC)	0.0%
Licensed Clinical Professional Counselor (LCPC)	0.0%
Nationally Certified School Psychologist	0.0%
Licensed Behavior Analyst (LBA)	0.0%
Licensed Marriage and Family Therapist (LMFT)	41.7%
Licensed Professional Counselor of Mental Health (LPCMH)	0.0%

	(n = 20)
Yes.	30.0%
No, but I plan to become certified.	20.0%
No, and I do NOT plan to become certified.	15.0%
There is no certification option in my field.	35.0%
	/ c\

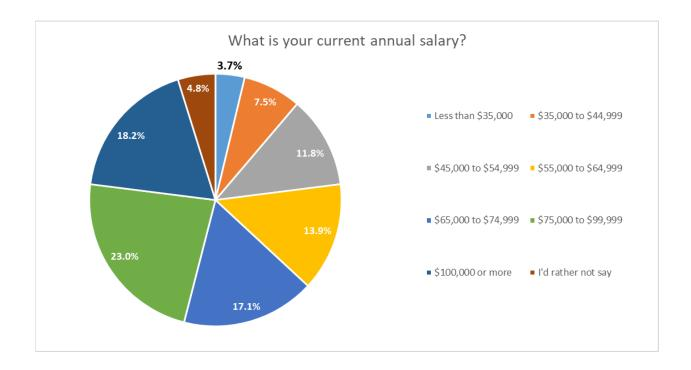
Certification Type	(n = 6)
Board Certified Behavioral Analyst (BCBA)	0.0%
Board Certified Behavioral Analyst (BCBA-D)	0.0%
School Psychology Certificate	0.0%
Nationally Certified Counselor (NCC)	16.7%
Professional in Human Resources (PHR)	0.0%
Project Management Professional (PMP)	0.0%
Society for Human Resource Management (SHRM - any certification)	0.0%
Six Sigma any belt	0.0%

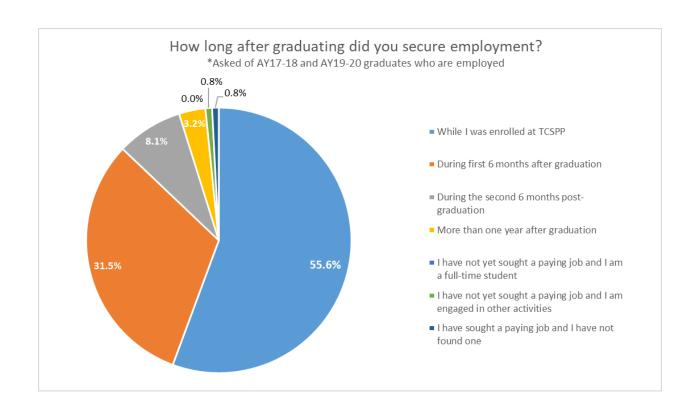
Overall TCSPP-Chicago Respondents

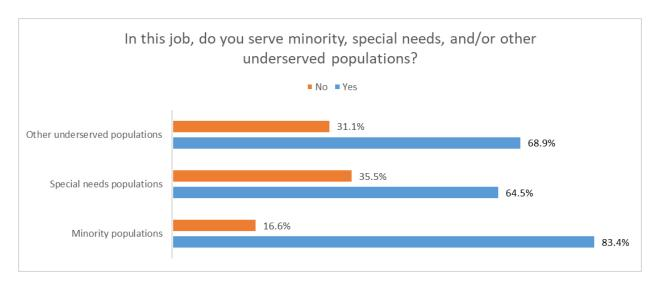


5.5% of respondents are continuing students, and 2% are currently enrolled at TCSPP.

Of the respondents who are currently employed, 92.6% are employed in their field of study.







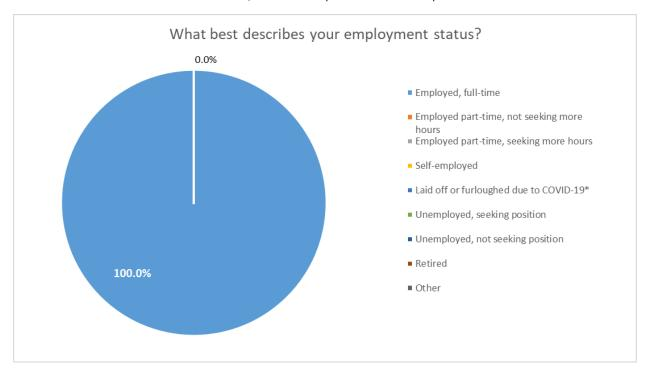
	(n = 182)
Yes.	63.2%
No, but I plan to become licensed.	18.1%
No, and I do NOT plan to become licensed.	2.2%
There is no licensure option in my field.	16.5%

License Type	(n = 127)
Licensed Clinical Psychologist/ Licensed Psychologist (LCP/ LP)	41.7%
Other (please specify)	11.0%
Licensed Professional Counselor (LPC)	19.7%
Licensed Clinical Professional Counselor (LCPC)	11.8%
Nationally Certified School Psychologist	14.2%
Licensed Behavior Analyst (LBA)	0.8%
Licensed Marriage and Family Therapist (LMFT)	0.0%
Licensed Professional Counselor of Mental Health (LPCMH)	0.8%

	(n = 175)
Yes.	32.0%
No, but I plan to become certified.	18.9%
No, and I do NOT plan to become certified.	12.0%
There is no certification option in my field.	37.1%
Certification Type	(n = 47)
Board Certified Behavioral Analyst (BCBA)	10.6%
Board Certified Behavioral Analyst (BCBA-D)	0.0%
School Psychology Certificate	36.2%
Nationally Certified Counselor (NCC)	14.9%
Professional in Human Resources (PHR)	0.0%
Project Management Professional (PMP)	0.0%
Society for Human Resource Management (SHRM - any certification)	8.5%
Six Sigma any belt	2.1%

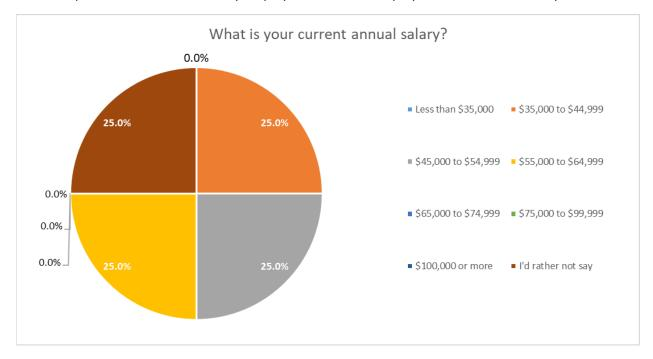
Overall TCSPP-CONAHP Respondents

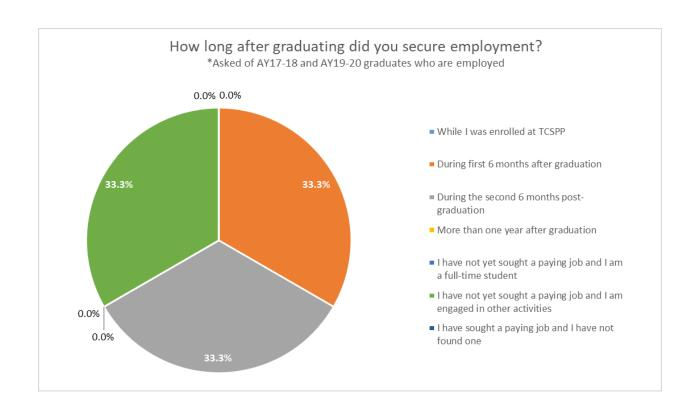
*As a note, there are 4 respondents for this campus.

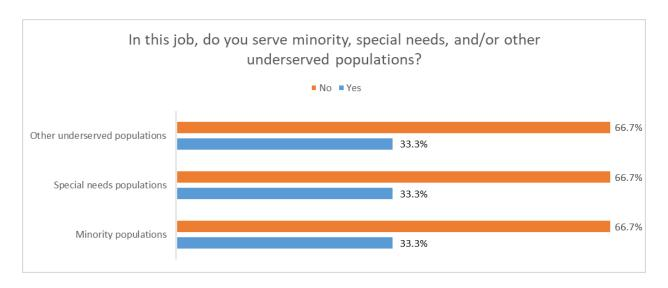


0% of respondents are continuing students.

Of the respondents who are currently employed, 66.7% are employed in their field of study.







	(n = 3)
Yes.	66.7%
No, but I plan to become licensed.	33.3%
No, and I do NOT plan to become licensed.	0.0%
There is no licensure option in my field.	0.0%

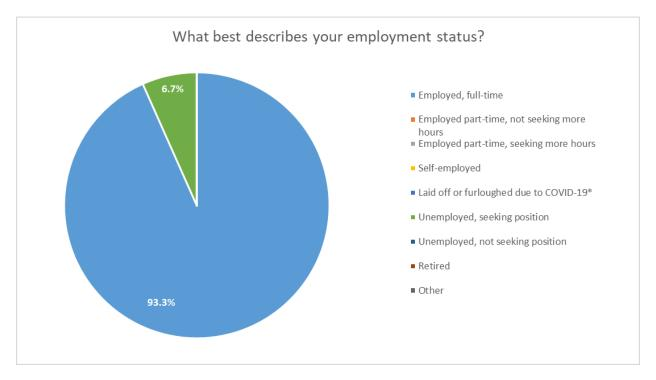
License Type	(n = 1)
Licensed Clinical Psychologist/ Licensed Psychologist (LCP/ LP)	0.0%
Other (please specify)	100.0%
Licensed Professional Counselor (LPC)	0.0%
Licensed Clinical Professional Counselor (LCPC)	0.0%
Nationally Certified School Psychologist	0.0%
Licensed Behavior Analyst (LBA)	0.0%
Licensed Marriage and Family Therapist (LMFT)	0.0%
Licensed Professional Counselor of Mental Health (LPCMH)	0.0%

	(n = 3)
Yes.	66.7%
No, but I plan to become certified.	33.3%
No, and I do NOT plan to become certified.	0.0%
There is no certification option in my field.	0.0%
Certification Type	(n = 1)
Board Certified Behavioral Analyst (BCBA)	0.0%
Board Certified Behavioral Analyst (BCBA-D)	0.0%
School Psychology Certificate	0.0%
Nationally Certified Counselor (NCC)	0.0%
Professional in Human Resources (PHR)	0.0%
Project Management Professional (PMP)	0.0%
Society for Human Resource Management (SHRM - any certification)	0.0%

Six Sigma any belt

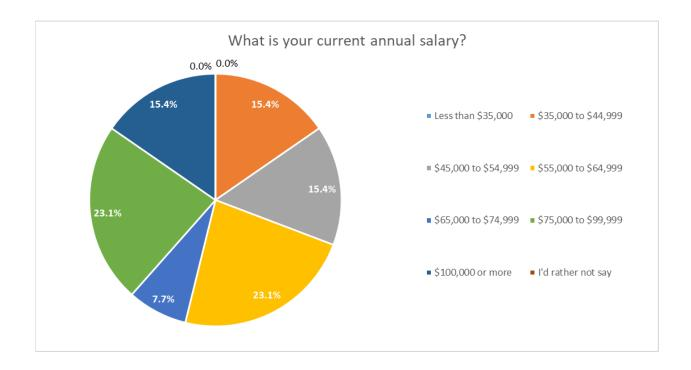
0.0%

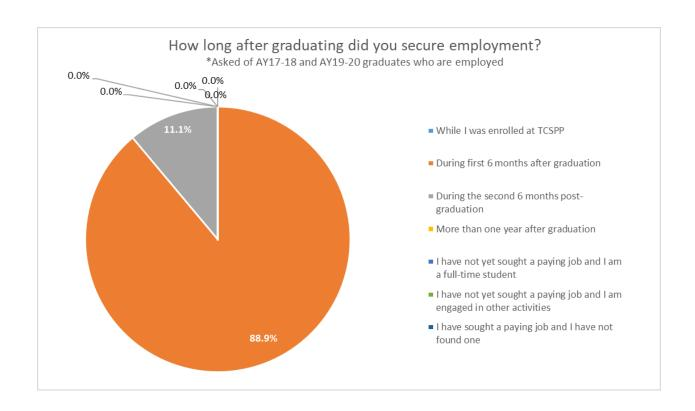
Overall TCSPP-DNI Respondents

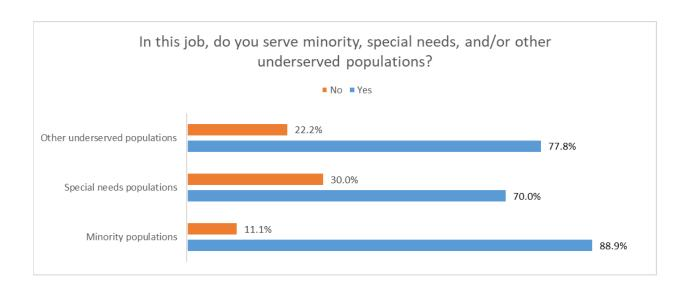


40% of respondents are continuing students, and 6.7% are currently enrolled at TCSPP.

Of the respondents who are currently employed, 100% are employed in their field of study.







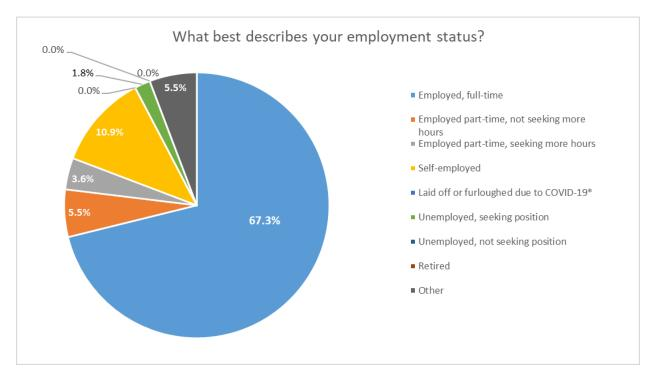
	(n = 11)
Yes.	100.0%
No, but I plan to become licensed.	0.0%
No, and I do NOT plan to become licensed.	0.0%
There is no licensure option in my field.	0.0%

License Type	(n = 6)
Licensed Clinical Psychologist/ Licensed Psychologist (LCP/ LP)	0.0%
Other (please specify)	100.0%
Licensed Professional Counselor (LPC)	0.0%
Licensed Clinical Professional Counselor (LCPC)	0.0%
Nationally Certified School Psychologist	0.0%
Licensed Behavior Analyst (LBA)	0.0%
Licensed Marriage and Family Therapist (LMFT)	0.0%
Licensed Professional Counselor of Mental Health (LPCMH)	0.0%

	(n = 10)
Yes.	80.0%
No, but I plan to become certified.	0.0%
No, and I do NOT plan to become certified.	0.0%
There is no certification option in my field.	20.0%
Certification Type	(n = 4)
Decod Codffed Deby Soul And of (DCDA)	0.00/

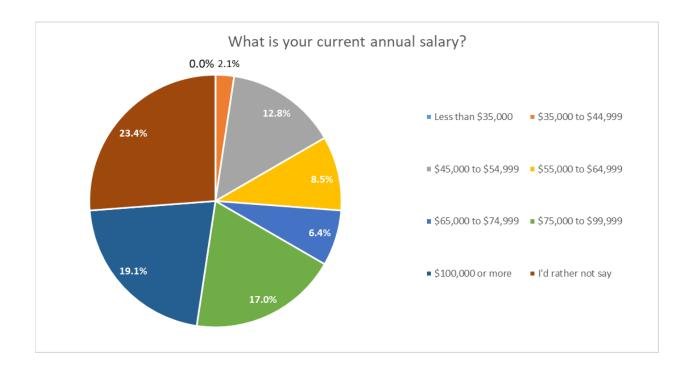
Certification Type	(n = 4)
Board Certified Behavioral Analyst (BCBA)	0.0%
Board Certified Behavioral Analyst (BCBA-D)	0.0%
School Psychology Certificate	0.0%
Nationally Certified Counselor (NCC)	0.0%
Professional in Human Resources (PHR)	0.0%
Project Management Professional (PMP)	0.0%
Society for Human Resource Management (SHRM - any certification)	0.0%
Six Sigma any belt	0.0%

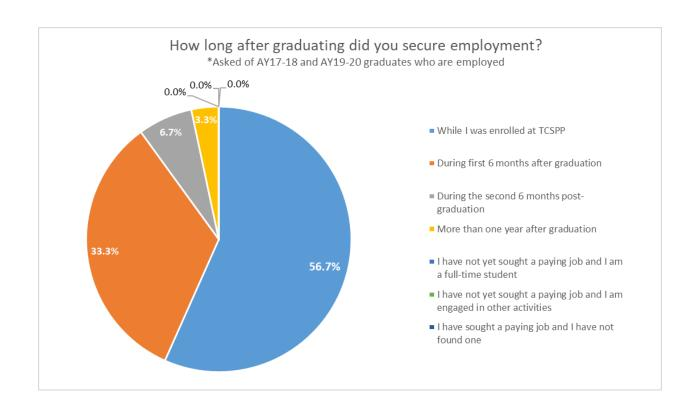
Overall TCSPP-Los Angeles Respondents

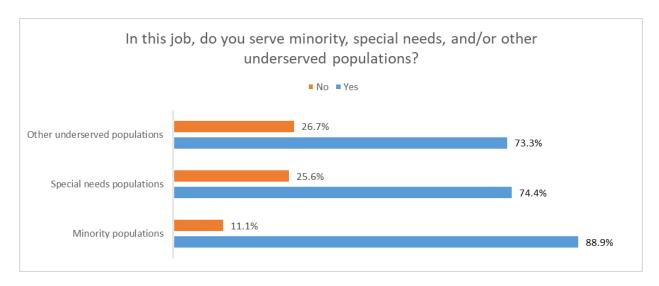


10.9% of respondents are continuing students, and 9.1% are currently enrolled at TCSPP.

Of the respondents who are currently employed, 88.6% are employed in their field of study.







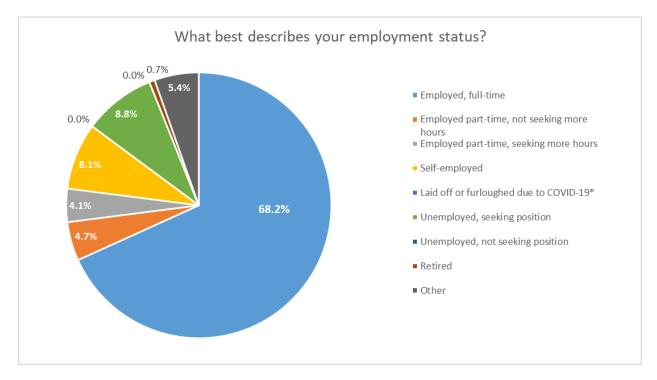
	(n = 51)
Yes.	52.9%
No, but I plan to become licensed.	29.4%
No, and I do NOT plan to become licensed.	2.0%
There is no licensure option in my field.	15.7%

License Type	(n = 25)
Licensed Clinical Psychologist/Licensed Psychologist (LCP/LP)	60.0%
Other (please specify)	8.0%
Licensed Professional Counselor (LPC)	0.0%
Licensed Clinical Professional Counselor (LCPC)	0.0%
Nationally Certified School Psychologist	0.0%
Licensed Behavior Analyst (LBA)	8.0%
Licensed Marriage and Family Therapist (LMFT)	20.0%
Licensed Professional Counselor of Mental Health (LPCMH)	0.0%

Aire you certified in your field.	(n = 51)
Yes.	29.4%
No, but I plan to become certified.	19.6%
No, and I do NOT plan to become certified.	9.8%
There is no certification option in my field.	41.2%
Certification Type	(n = 10)

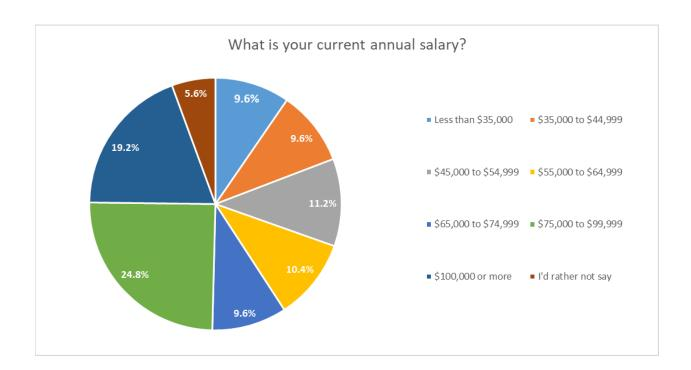
Certification Type	(n = 10)
Board Certified Behavioral Analyst (BCBA)	40.0%
Board Certified Behavioral Analyst (BCBA-D)	30.0%
School Psychology Certificate	0.0%
Nationally Certified Counselor (NCC)	0.0%
Professional in Human Resources (PHR)	0.0%
Project Management Professional (PMP)	0.0%
Society for Human Resource Management (SHRM - any certification)	0.0%
Six Sigma any belt	0.0%

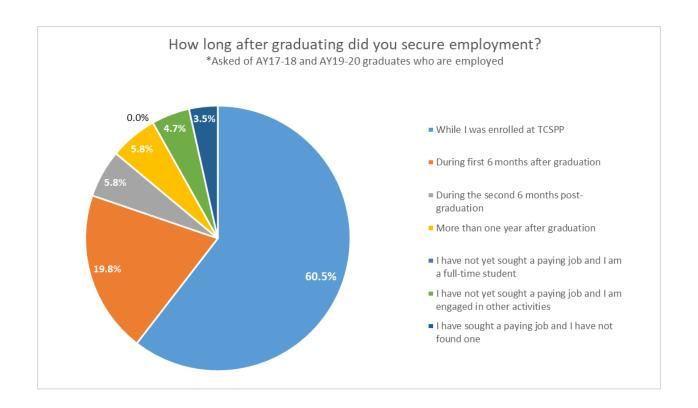
Overall TCSPP-Online Respondents

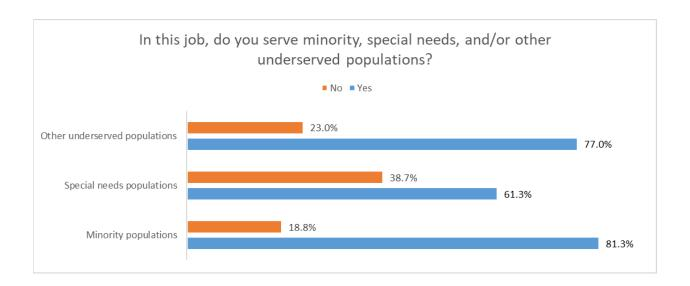


17.6% of respondents are continuing students, and 8.1% are currently enrolled at TCSPP.

Of the respondents who are currently employed, 73.7% are employed in their field of study.







Are you licensed in your field?

	(n = 134)
Yes.	26.1%
No, but I plan to become licensed.	23.1%
No, and I do NOT plan to become licensed.	9.7%
There is no licensure option in my field.	41.0%

License Type	(n = 39)
Licensed Clinical Psychologist/ Licensed Psychologist (LCP/ LP)	0.0%
Other (please specify)	38.5%
Licensed Professional Counselor (LPC)	17.9%
Licensed Clinical Professional Counselor (LCPC)	10.3%
Nationally Certified School Psychologist	0.0%
Licensed Behavior Analyst (LBA)	25.6%
Licensed Marriage and Family Therapist (LMFT)	2.6%
Licensed Professional Counselor of Mental Health (LPCMH)	5.1%

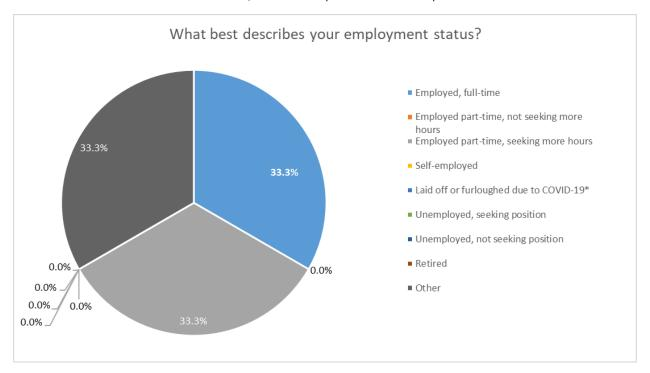
Are you certified in your field.	(n = 128)
Yes.	35.2%
No, but I plan to become certified.	18.8%
No, and I do NOT plan to become certified.	6.3%
There is no certification option in my field.	39.8%
Certification Type	(n = 41)
Board Certified Behavioral Analyst (BCBA)	34.1%
Board Certified Behavioral Analyst (BCBA-D)	4.9%
School Psychology Certificate	2.4%
Nationally Certified Counselor (NCC)	24.4%
Professional in Human Resources (PHR)	2.4%
Project Management Professional (PMP)	0.0%
Society for Human Resource Management (SHRM - any certification)	4.9%

Six Sigma any belt

0.0%

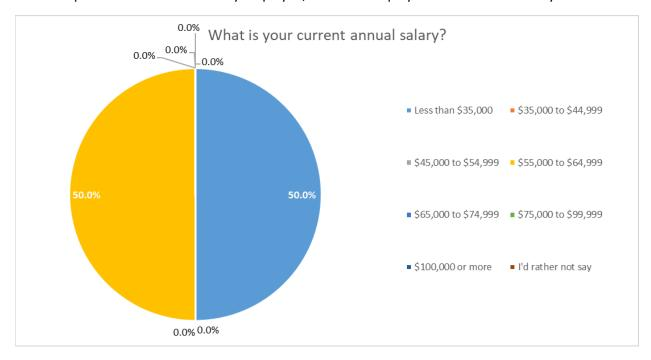
Overall TCPP-San Diego Respondents

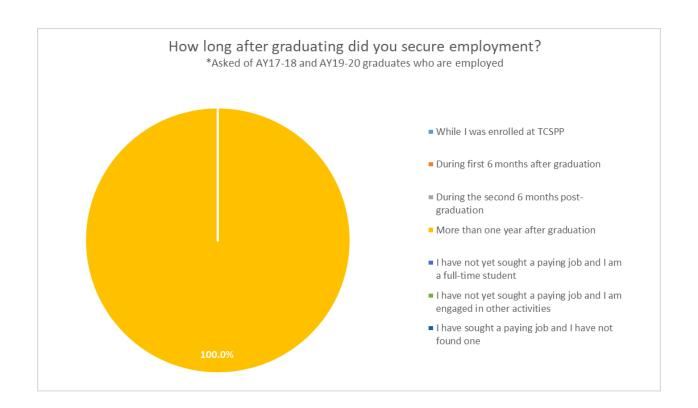
*As a note, there are 3 respondents for this campus.

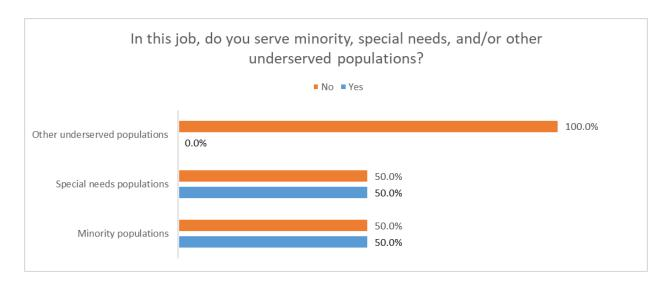


0% of respondents are continuing students.

Of the respondents who are currently employed, 100% are employed in their field of study.







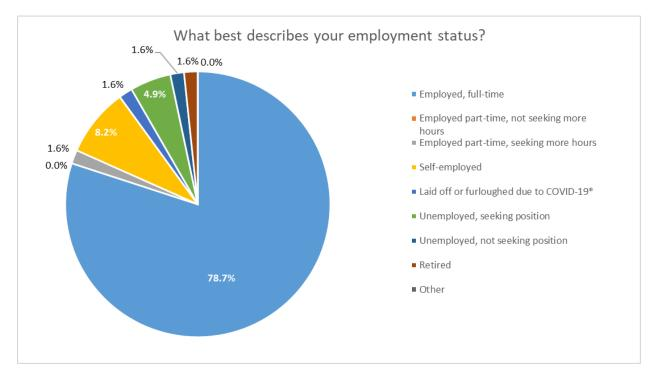
Are you licensed in your field?

	(n = 3)
Yes.	33.3%
No, but I plan to become licensed.	66.7%
No, and I do NOT plan to become licensed.	0.0%
There is no licensure option in my field.	0.0%

License Type	(n = 1)
Licensed Clinical Psychologist/ Licensed Psychologist (LCP/ LP)	100.0%
Other (please specify)	0.0%
Licensed Professional Counselor (LPC)	0.0%
Licensed Clinical Professional Counselor (LCPC)	0.0%
Nationally Certified School Psychologist	0.0%
Licensed Behavior Analyst (LBA)	0.0%
Licensed Marriage and Family Therapist (LMFT)	0.0%
Licensed Professional Counselor of Mental Health (LPCMH)	0.0%

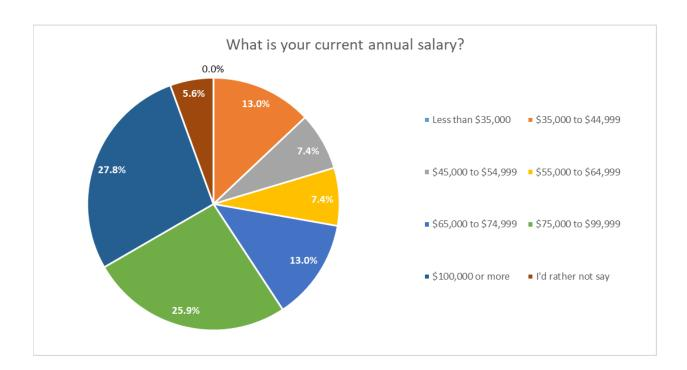
	(n = 3)
Yes.	33.3%
No, but I plan to become certified.	33.3%
No, and I do NOT plan to become certified.	0.0%
There is no certification option in my field.	33.3%

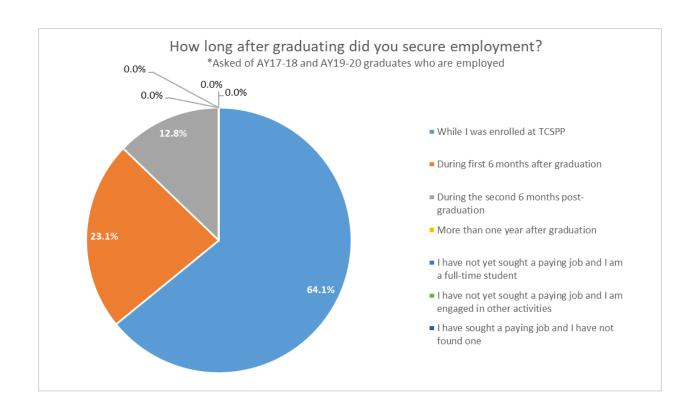
Overall TCSPP-Washington, DC Respondents

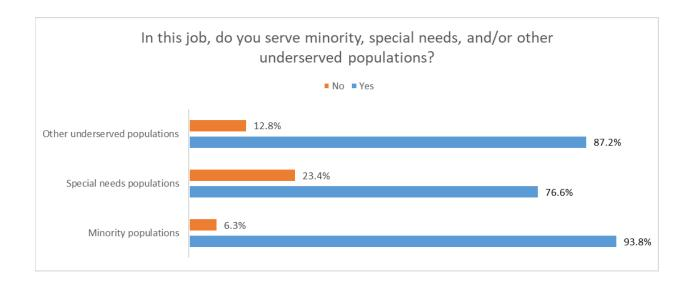


3.3% of respondents are continuing students, and 100% are currently enrolled at TCSPP.

Of the respondents who are currently employed, 97.9% are employed in their field of study.







Are you licensed in your field?

	(n = 54)
Yes.	50.0%
No, but I plan to become licensed.	31.5%
No, and I do NOT plan to become licensed.	5.6%
There is no licensure option in my field.	13.0%

License Type	(n = 32)
Licensed Clinical Psychologist/ Licensed Psychologist (LCP/ LP)	37.5%
Other (please specify)	28.1%
Licensed Professional Counselor (LPC)	21.9%
Licensed Clinical Professional Counselor (LCPC)	6.3%
Nationally Certified School Psychologist	3.1%
Licensed Behavior Analyst (LBA)	0.0%
Licensed Marriage and Family Therapist (LMFT)	0.0%
Licensed Professional Counselor of Mental Health (LPCMH)	0.0%

	(n = 51)
Yes.	17.6%
No, but I plan to become certified.	33.3%
No, and I do NOT plan to become certified.	11.8%
There is no certification option in my field.	37.3%

Certification Type	(n = 11)
Board Certified Behavioral Analyst (BCBA)	0.0%
Board Certified Behavioral Analyst (BCBA-D)	0.0%
School Psychology Certificate	0.0%
Nationally Certified Counselor (NCC)	36.4%
Professional in Human Resources (PHR)	0.0%
Project Management Professional (PMP)	9.1%
Society for Human Resource Management (SHRM - any certification)	0.0%
Six Sigma any belt	9.1%